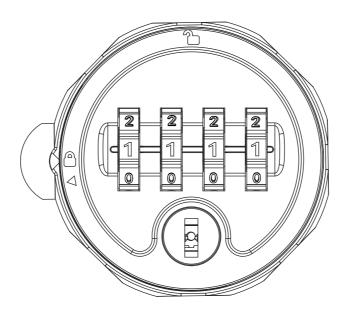
Combi. Cam Lock M500, "Private"

- Lock position
- Unlock position
- Change codes position

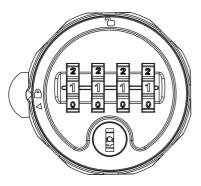


Combi. Cam Lock M500, "Private"

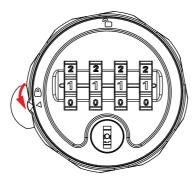


Operation Guide

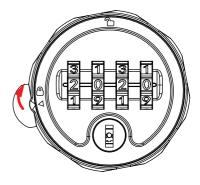
1. Change new codes



1. Enter correct current codes. (Factory setting: 1-1-1-1)

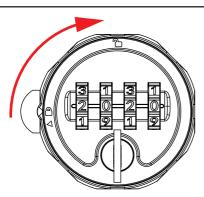


2. Rotate lock body 10 degrees counterclockwise to "△" position.

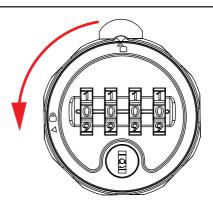


3. Turn dials to set any 4-digits codes, then rotate the lock body to " and pack to lock to complete new codes setting."

2.Lock and unlock

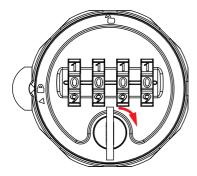


1. Enter correct codes (factory setting: 1-1-1-1), rotate lock 90 degrees clockwise to " ^ " .

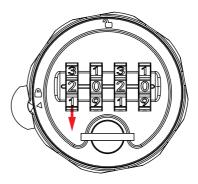


2. After using, rotate lock body 90 degrees counterclockwise to lock, the codes will go back to 1-1-1-1 automatically.

3. Find current codes



1. Insert master key and rotate 90 degrees.



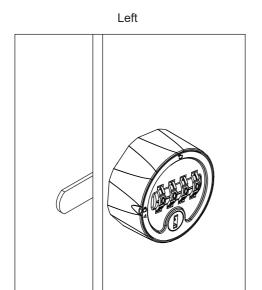
2. Turn the dials from top to bottom until couldn't be moved on, the last numbers displayed are the current codes. Pull out the key to open.


Combi. Cam Lock M500, "Private"



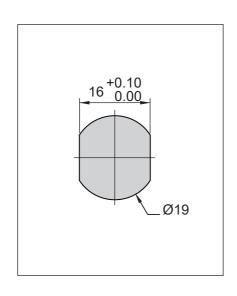
Installation Guide

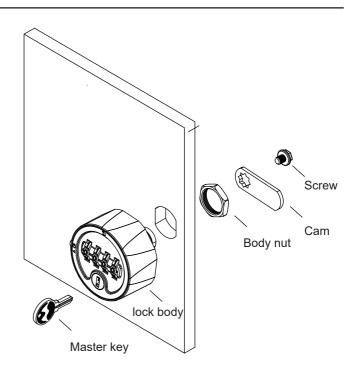
1.Door opening method





2. Mouting hole and components





SISO A/S

Denmark E-mail: siso@siso.dk Web: www.siso.dk